MACEIGHT CO., LTD. terminals for boards

For Surface Mounting

Connection terminal for surface mounting (parallel type)

HD series (10pcs/pack)

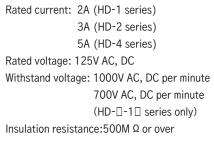
- This can be fit in parallel to a surface mounting board.
- This is used for a power supply module leg, etc. of aluminum board, ceramic board, iron board, etc.
- Material
 - Pin part: Brass

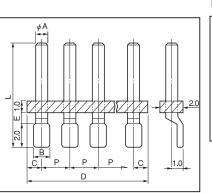
Resin part: PCT black (UL94V-0)

• Finish

Pin part: Gold plating over nickel base

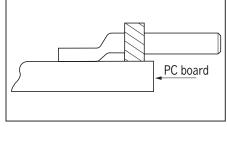
Specification







Example of usage



How to order

HD-1-11-10P

- Please fill in the desired number of poles. * If the number of pins is not specified, we will deliver by the maximum number of pins connected.

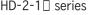
Recommended land information

- HD-1-1 series
- HD-2-1 series

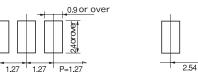
• HD-2-3 series

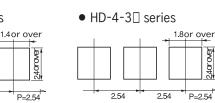
2.54

2.54









2.54

• HD-1-3 series

1.0or over

torover

P=2.54

Part No.

Part No.	А	В	С	D	E	L	Ρ	Number of pins connected
HD-1-11	0.45	0.7	0.635	50.8	1.0	9	1.27	40
HD-1-12	0.45	0.7	0.635	50.8	1.0	12	1.27	40
HD-1-13	0.45	0.7	0.635	50.8	1.0	14	1.27	40
HD-1-31	0.45	0.7	1.27	50.8	1.0	9	2.54	20
HD-1-32	0.45	0.7	1.27	50.8	1.0	12	2.54	20
HD-1-33	0.45	0.7	1.27	50.8	1.0	14	2.54	20
HD-2-11	0.6	0.7	0.635	50.8	1.0	9	1.27	40
HD-2-12	0.6	0.7	0.635	50.8	1.0	12	1.27	40
HD-2-13	0.6	0.7	0.635	50.8	1.0	14	1.27	40
HD-2-31	0.6	1.0	0.635	49.53	1.0	9	2.54	20
HD-2-32	0.6	1.0	0.635	49.53	1.0	12	2.54	20
HD-2-33	0.6	1.0	0.635	49.53	1.0	14	2.54	20

Part No.	А	В	С	D	E	L	Ρ	Number of pins connected
HD-4-31	1.0	1.4	1.27	50.8	1.3	9	2.54	20
HD-4-32	1.0	1.4	1.27	50.8	1.3	12	2.54	20
HD-4-33	1.0	1.4	1.27	50.8	1.3	14	2.54	20

Instructions for mounting

In the case that a warpage occurs on the resin part during reflow because many pins are connected for use, apply an adhesive to several places.